9,3x5m Party Tent **Assembly Guide**



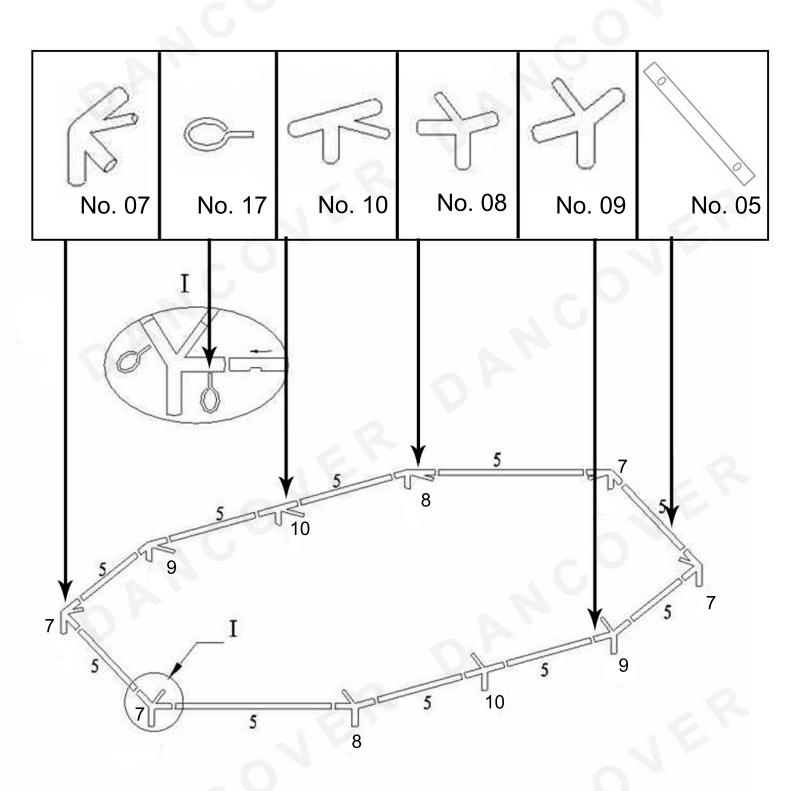
DANCOVER®

Part List

	1 art Liot								
CE ED		0				0			
01	1	02	4	03	4	04	4		
0	0	00		S		3			
05	10	06	10	07	4	08	2		
7		T	W			53			
09	2	10	2	11	2	12	1		
13	10	14	20	15	20	16	10		
17	60	18	100	19	10	20	50		
						VER			
21	2	22	8	23	3	0			
OF			OP						

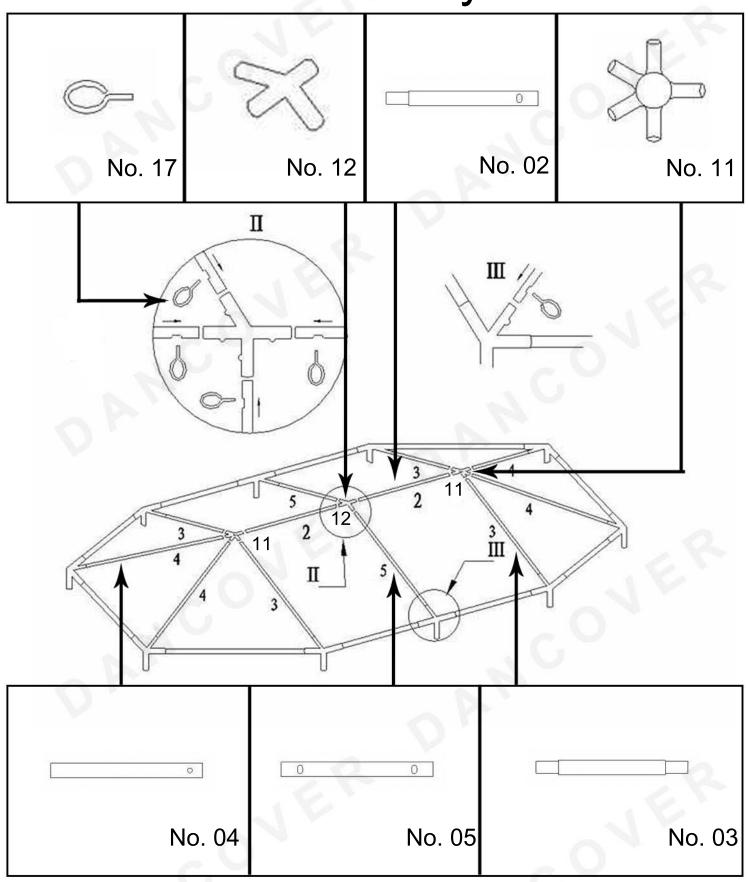
Warning!:

- 1. In some countries approval is needed to set up a tent larger than 75 m2.
- 2. The owner of the tent has the sole responsibility to make sure that these local rules are followed and that the mounting is correct.
- 3. It is always recommended that you secure your tent properly with storm straps and ground pegs when you put up the structure.
- 4. In case of extreme weather conditions the tent cover must be removed.
- 5. This structure is not tested for specific snow and wind loads.
- 6. Do not use open fire, welding equipment or other ignition sources in the tent.
- 7. We recommend you to insure the tent, or check if it is covered by home contents insurance, in case of unplanned events, accidents or bad weather.



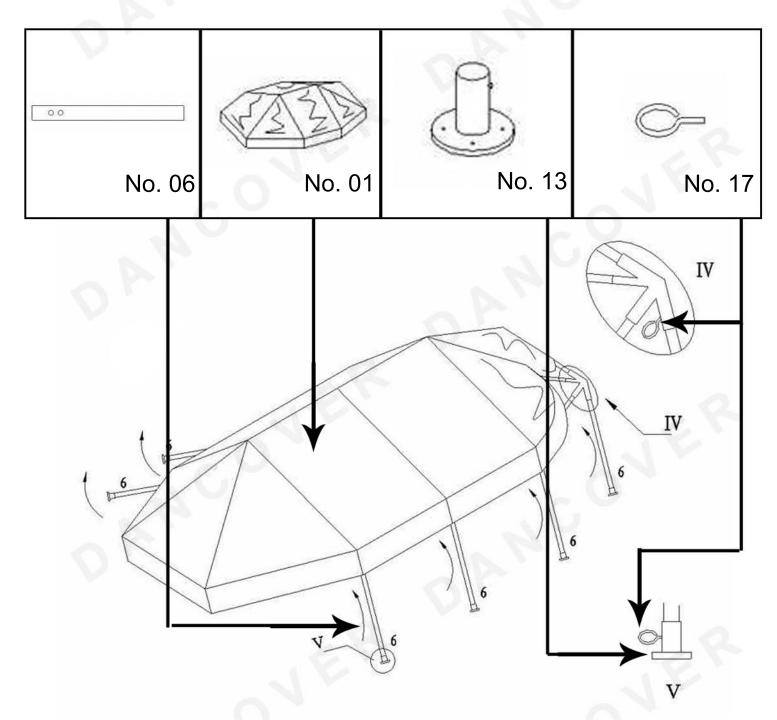
Step 1: Lay out the basic shape as shown above.

Step 2: Connect the joints and tighten them with screws (No. 17) as shown in I.



Step 3: Build up the roof as shown above.

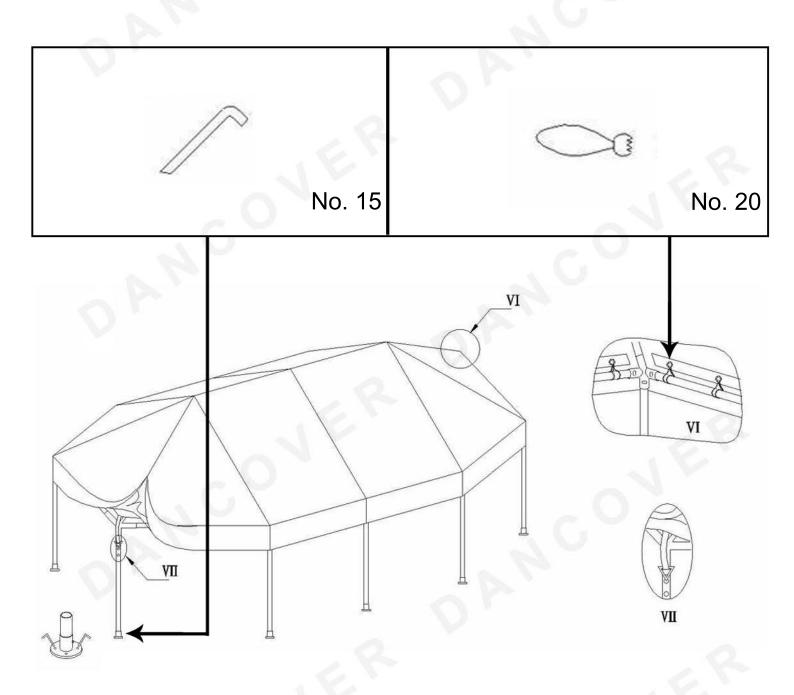
Step 4: Tighten all screws (No. 17).



Step 5: place the roofcover (No. 01) on the assembled roof structure.

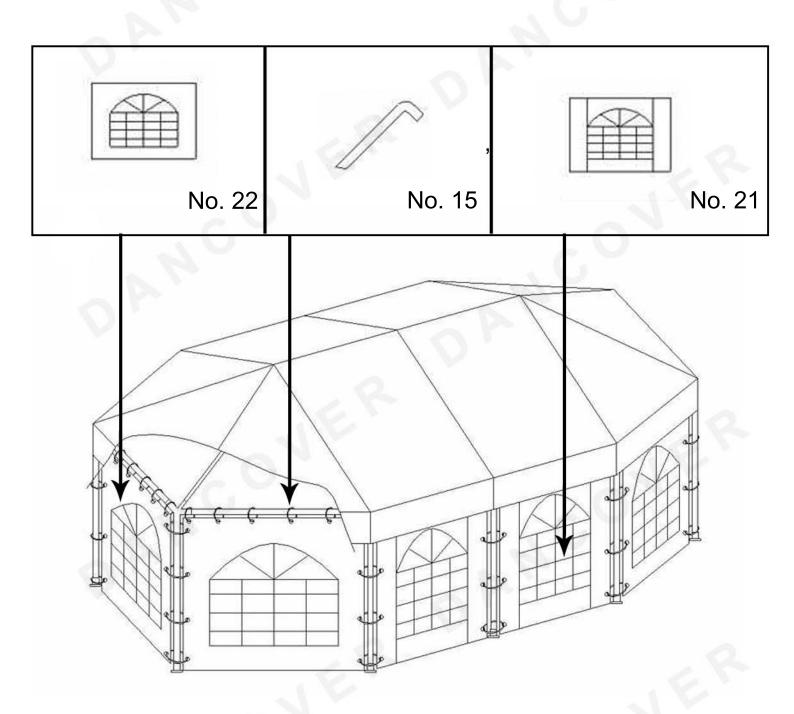
Step 6: Assemble the legs as shown in figure V

Step 7: Lift the roof one side at a time using the legs.

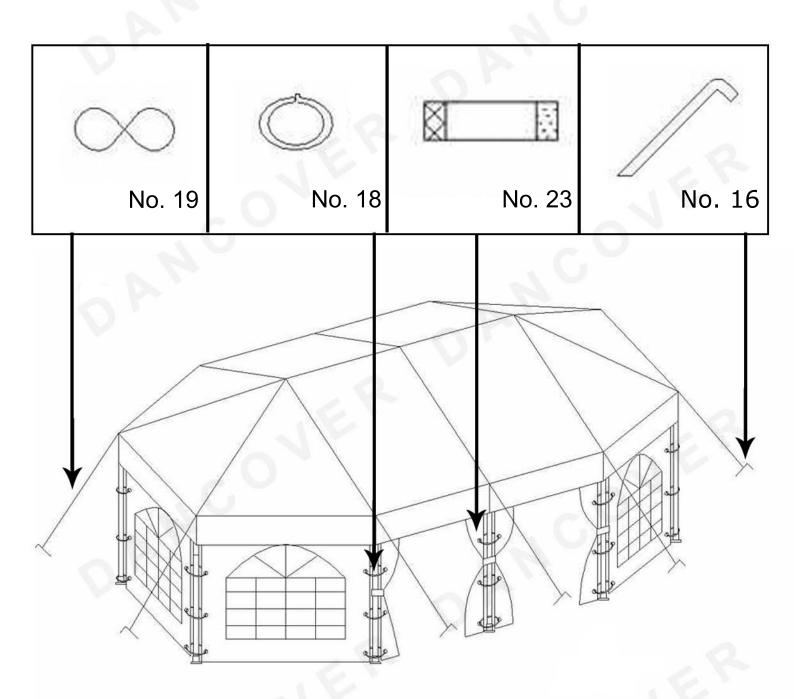


Step 8: Secure the structure to the ground using the small stake pegs.

Step 9: Fasten the roofcover using bungee-balls as shown in VI. **Step 10:** Fasten the straps from the roofcover to the legs as shown in VII.



Step 11: attach all the sidewalls using the sidewall rings (No. 18) as shown above



Step 12: Put the corner draperiens on the tent using the rings **Step 13**: Secure the tent with guy lines (No. 19) and stake pegs (No. 16) as shown above.

DANCOVER®

Contact Information				
Head office: Dancover A/S Nordre Strandvej 119 G 3150 Hellebæk Danmark	DANG			
National Contact:				
Denmark:	Spain:			
mail@dancover.dk	Espana@dancover.com			
70267620	902 906 098			
UK:	Italy:			
Mail@dancover.co.uk	italia@dancover.com			
020 7221 0220	02 303 75317			
Germany:	Switzerland:			
mail@dancover.de	schweitz@dancover.com			
041 0266 7040	0840000125			
France:	Austria:			
france@dancover.com	austria@dancover.com			
0810 000 219	0662 626 935			
Sweden:	Norway:			
mail@dancover.se	norge@dancover.dk			
040 233 262	231 00 690			